## FOR SALE > 1 ACRE TO 22.7± ACRES Southpark: Phase II

LAND > OLATHE, KANSAS



AGENT: BOB GALAMBA SIOR, CCIM +1 816 556 1152 KANSAS CITY, MO bob.galamba@colliers.com

#### AGENT: PAT COPPINGER +1 816 556 1110 KANSAS CITY, MO pat.coppinger@colliers.com

#### COLLIERS INTERNATIONAL

4520 Main Street, Suite 1000 Kansas City, MO 64111 www.colliers.com

#### FOR SALE > 1 ACRE TO 22.7± ACRES

## Southpark: Phase II

LAND > LOCATED IN THE VICINITY OF THE SOUTHWEST CORNER OF OLD HIGHWAY 56 & SOUTH HARRISON, OLATHE, KS

## **Property Features**

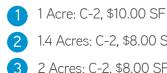
- > Acreage: 6 sites; total **22.7**± acres
- > Site range: 1 acre to 22.7± acres
- > Zoning: C-2
- > Utilities: all available
- > Convenient access to I-35

- > Cars per day:
  - > Old Highway 56: 17,232
  - > S. Harrison Street: 19,114
  - > 1-35: 70,410
- > 5 mile radius population: 134,797

### **Demographics**

	1 mile	3 miles	5 miles
Population			
2000 Total Population	7,158	65,799	96,342
2010 Total Population	6,506	77,286	129,721
2014 Total Population	6,410	79,343	134,797
2019 Total Population (projected)	6,341	83,660	145,236
	1 mile	3 miles	5 miles
Median Household Income			
2000 Median Income	\$45,785	\$57,763	\$61,714
2010 Median Income	\$42,975	\$71,037	\$77,614
2014 Median Income	\$49,804	\$74,923	\$81,741
2019 Median Income (projected)	\$59,492	\$79,082	\$85,678

## Lot Pricing



- 2 1.4 Acres: C-2, \$8.00 SF
  - 2 Acres: C-2, \$8.00 SF
- 4 2.9 Acres: C-2, \$10.00 SF 5 6.4 Acres: C-2, \$8.00 SF 6 9 Acres: C-2, \$7.50 SF

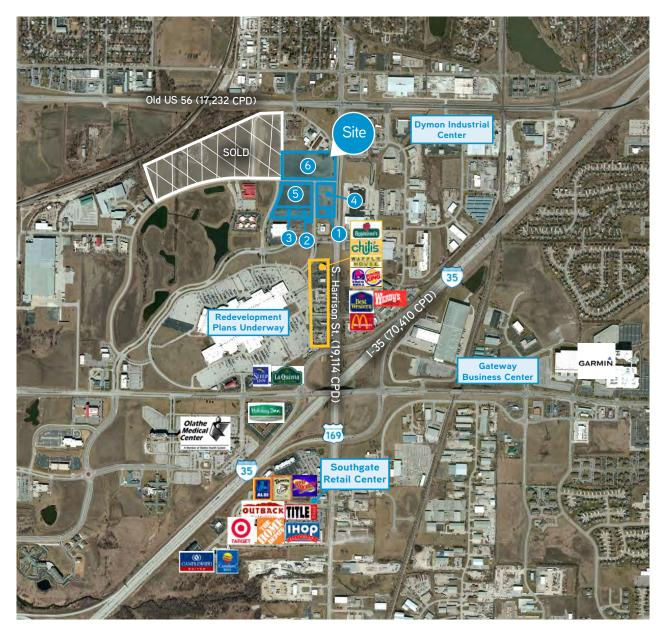
#### FOR SALE > 1 ACRE TO 22.7± ACRES

# Southpark: Phase II

#### LAND > OLATHE, KANSAS

Strategically located in a key Johnson County south corridor, with over 134,000 population and an average household income of \$81,741 (5 mile radius). Total daily traffic of 106,756 vehicles pass the site.

Ideal location for retail, medical office, educational, or mixed uses.

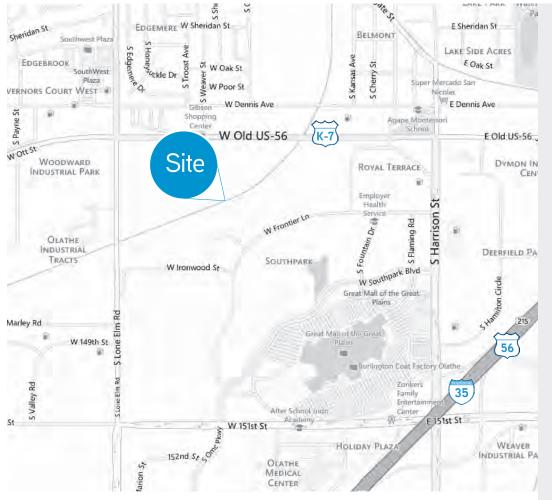


COLLIERS INTERNATIONAL 4520 Main Street, Suite 1000 Kansas City, MO 64111 www.colliers.com

#### FOR SALE > 1 ACRE TO 22.7± ACRES

## Southpark: Phase II

LAND > OLATHE, KANSAS



### Contact Us

AGENT: BOB GALAMBA SIOR, CCIM +1 816 556 1152 KANSAS CITY, MO bob.galamba@colliers.com

AGENT: PAT COPPINGER +1 816 556 1110 KANSAS CITY, MO pat.coppinger@colliers.com

### Please contact us to see this property

COLLIERS INTERNATIONAL 4520 Main Street, Suite 1000 Kansas City, MO 64111

www.colliers.com

This document has been prepared by Colliers International for advertising and general information only. Colliers International makes no guarantees, representations or warranties of any kind, expressed or implied, regarding the information including, but not limited to, warranties of content, accuracy and reliability. Any interested party should undertake their own inquiries as to the accuracy of the information. Colliers International excludes unequivocally all inferred or implied terms, conditions and warranties arising out of this document and excludes all liability for loss and damages arising there from. This publication is the copyrighted property of Colliers International and/or its licensor(s). © 2010. All rights reserved.

