FOR LEASE > AVAILABLE NEW CONSTRUCTION - MODERN ARCHITECTURE

# 2032 S. Mooney Blvd.

SEC MOONEY BLVD. & WALNUT AVE., VISALIA, CALIFORNIA







### PROPERTY SUMMARY > For Lease

> Location: Located on the SEC of Mooney Boulevard and

Walnut Avenue in Visalia, California across from the

Visalia Mall

> Building Space: Approximately 8,711 square feet

Tenant A: 2,260 SF available Tenant B: 2,426 SF available Tenant C: 4,025 SF available

> Traffic Counts: Walnut Avenue:

Walnut Avenue: 15,532 ADT Mooney Blvd.: 31,073 ADT **Total Exposure:** 46,605 ADT

Source: City of Visalia, 2015

> Demographics:

s: <u>Population</u> 1 Mile: 16,334 3 Miles: 105,965 5 Miles: 136,206 Avg. HH Income \$76,452 \$69,363 \$71,945 Total Households 6,021 36,352 45,782

- High Visibility Location (Exisitng Weatherby's)
- New Construction
- Adjacent to Regional Mall and Community Center
- High Traffic Intersection
- Dense Population Base
- High Daytime Population

Source: Alteryx, 2015

AGENT: TED FELLNER SENIOR VICE PRESIDENT 559 221 1271 | EXT. 105 ted.fellner@colliers.com BRE #00977465 AGENT: MARK HENRY SENIOR VICE PRESIDENT 559 221 1271 | EXT. 107 mark.henry@colliers.com BRE #00869280

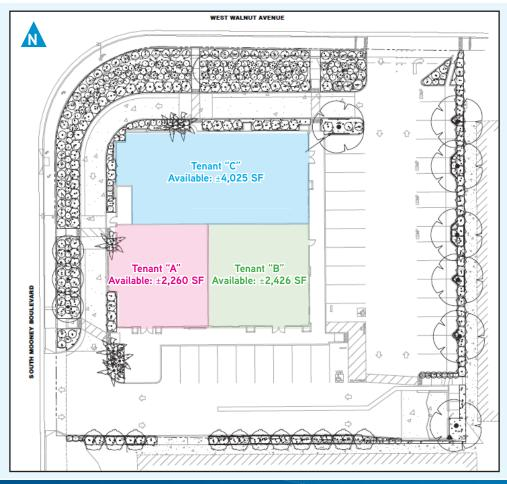
AGENT: JOLEY SCHWOERER
MARKETING MANAGER
559 221 1271 | EXT. 117
joley.schwoerer@colliers.com
BRE #01467860

COLLIERS INTERNATIONAL 7485 N. Palm Avenue, #110 Fresno, CA 93711 www.colliers.com/fresno

# FOR LEASE > Property Site Plan

2032 S. Mooney Blvd. | Visalia, California



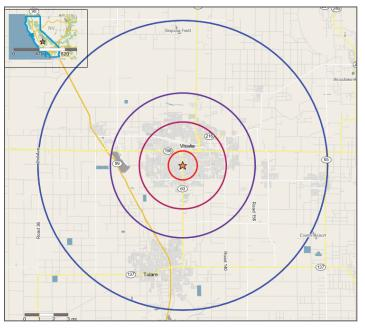






## FOR LEASE > Property Demographic Summary

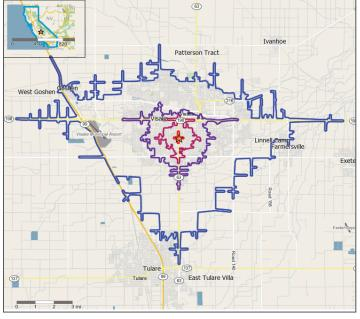
2032 S. Mooney Blvd. | Visalia, California



#### 2016 Estimated Radius Ring Demographics

	1 Mile	3 Miles	5 Miles	10 Miles
Population	16,334	105,965	136,206	241,066
Population Growth 5-yr Projection	1.2%	6.7%	8.7%	7.7%
Median Age	36.5	32.6	32.2	31.2
Avg. HH Income	\$76,452	\$69,363	\$71,945	\$65,497
Median HH Income	\$57,797	\$49,618	\$51,607	\$46,627
HH with Income Over \$50,000	21.5%	19.1%	19.4%	19.3%
HH with Income Over \$75,000	14.2%	11.1%	11.3%	10.7%
Population College Educated or Higher	10,668	64,611	82,114	141,741
Daytime Population (Employees)	6,480	34,613	43,532	67,370
Business Establishments	700	3,576	4,394	6,780

Source: Alteryx, 2015



#### 2016 Estimated Drive Time Demographics (In Minutes)

	1 Min.	3 Min.	5 Min.	10 Min
Population	139	11,203	39,560	136,945
Population Growth 5-yr Projection	1.2%	1.3%	1.7%	9.0%
Median Age	30.4	35.6	34.9	32.0
Avg. HH Income	\$63,401	\$72,711	\$68,557	\$71,298
Median HH Income	\$47,443	\$55,666	\$50,330	\$51,322
HH with Income Over \$50,000	18.8%	21.8%	19.1%	19.5%
HH with Income Over \$75,000	13.5%	13.7%	12.1%	11.2%
Population College Educated or Higher	81	7,237	25,373	82,341
Daytime Population (Employees)	143	5,893	18,431	44,310
Business Establishments	20	604	1,918	4,443

Source: Alteryx, 2015




## FOR LEASE > Aerial

## 2032 S. Mooney Blvd. | Visalia, California

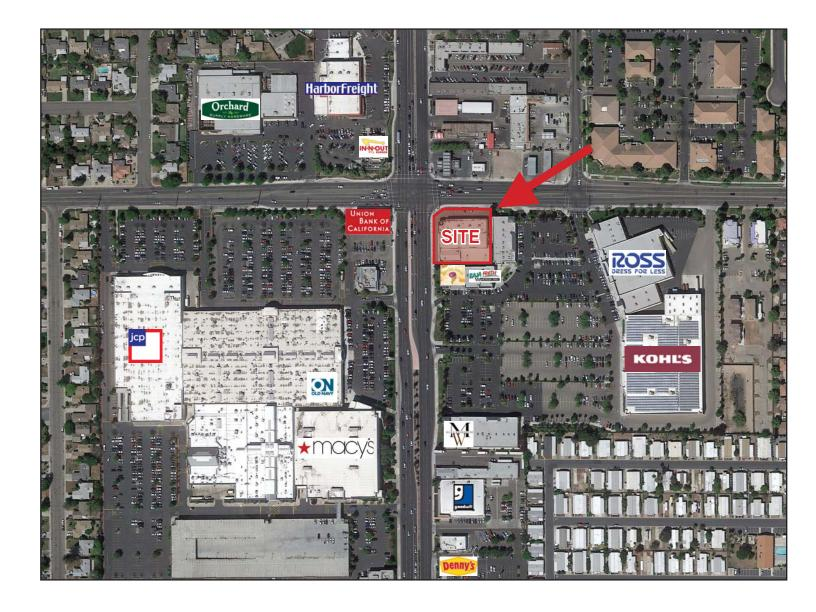






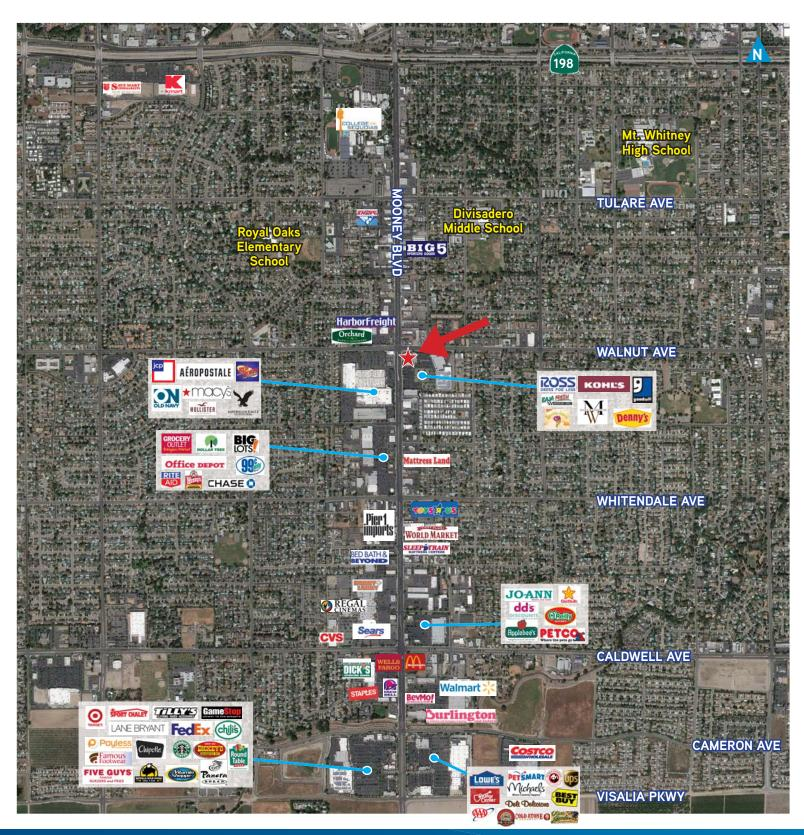


2032 S. Mooney Blvd. | Visalia, California





2032 S. Mooney Blvd. | Visalia, California



This document has been prepared by Colliers International for advertising and general information only. Colliers International makes no guarantees, representations or warranties of any kind, expressed or implied, regarding the information including, but not limited to, warranties of content, accuracy and reliability. Any interested party should undertake their own inquiries as to the accuracy of the information. Colliers International excludes unequivocally all inferred or implied terms, conditions and warranties arising out of this document and excludes all liability for loss and damages arising there from. This publication is the copyrighted property of Colliers International and/or its licensor(s). ©2015. All rights reserved.



